DESIGNER'S SECRETS by Alexandria

YOUR GUIDE To combining And pairing Mouldings

Make a statement with mouldings Full of stunning moulding build-up designs you'll love



Moulding Combinations: The best kept secret in interior design





- 1 Casing | Casings are used to frame doors and windows.
- 2 Baseboard | Baseboards are installed where the floor meets the wall.
- 3 Crown | Crowns are installed where the wall meets the ceiling.
- Architrave | Architraves are installed at the head of doors and windows.
- 5 Chair Rail | Chair rails are installed at waist height.



Combining mouldings to your unique taste

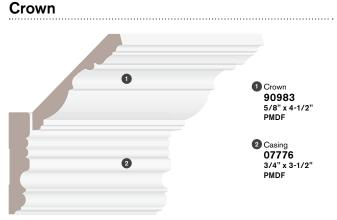
Combining is the art of assembling multiple mouldings together to create a custom design. The possibilities are endless and the effect is absolutely stunning. Here are some of my timeless and inspiring combination ideas to get you started.

Alexandria

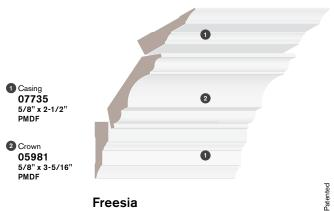
COMBINATIONS

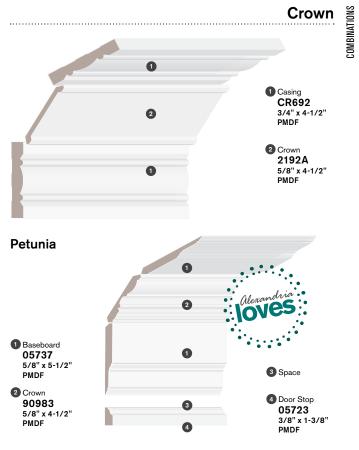


COMBINATIONS



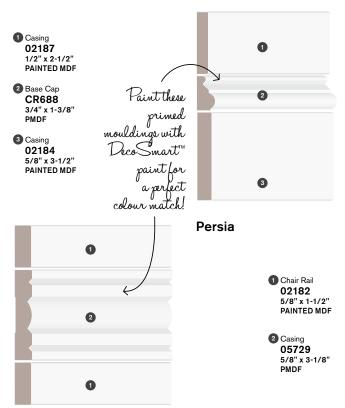
Daisy





Baseboard





Valeria

Baseboard

1 Casing 02189 5/8" x 3-1/2" PAINTED MDF

Baseboard 02190 1/2" x 5-1/4" PAINTED MDF


3 Mullion 00166 5/16" x 1-3/16" PFJP



Nicetouch!

Squeeze in moulding 00166 for a stunning effect! Use DecoSmart™ paint for a perfect colour match.

Laika



Base Shoe 00101 7/16" x 11/16" PFJP

2 Space

Baseboard 0623A 7/16" x 3-1/4" PFJP

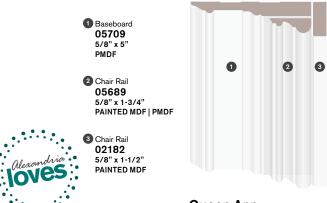
Casing

COMBINATIONS

- 1 Chair Rail 05689 5/8" x 1-3/4" PMDF
- 2 Casing 07976 3/4" x 3-1/4" PMDF

Back Band CR003 7/8" x 1-5/16" PMDF

Elisabeth



Architrave



Nina

1 Casing CR694 1" x 3-1/2" PMDF

2 Board 03190 3/4" x 7-1/4" PMDF

3 Panel Moulding 00189 9/16" x 1-1/2" PFJP



COMBINATIONS

Add casing L3513 to create a unique shelf!




Adele

Casing L3513 5/8" x 2-3/4" PMDF 2 Casing CR002 1-1/4" x 3-9/16" PMDF 3 Chair Rail 05741 5/8" x 2-1/2" PMDF

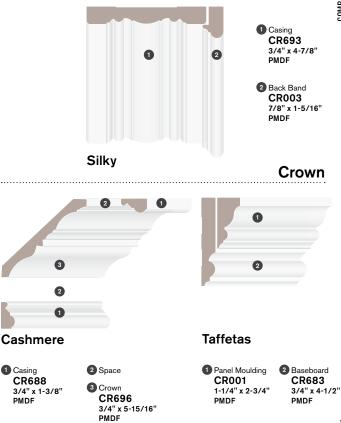
Prestige Collection - Baseboard

Opulent, sophisticated, chic. Keep the classic renaissance romanticism or modernize it.



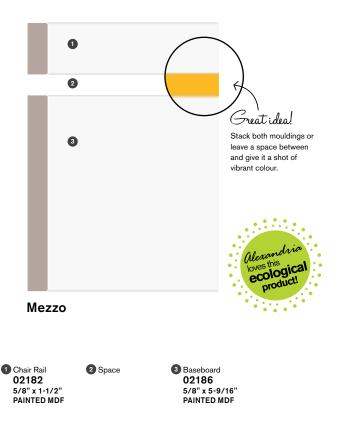
Casing

COMBINATIONS

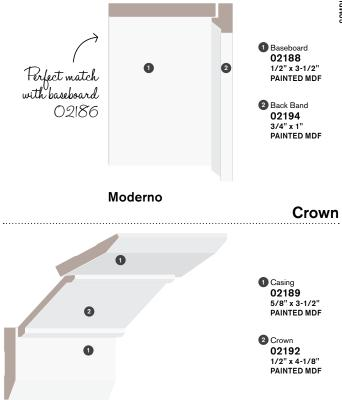


M Collection Ecological - Baseboard

Stylish, streamlined, daring. Classic meets contemporary chic.



Casing



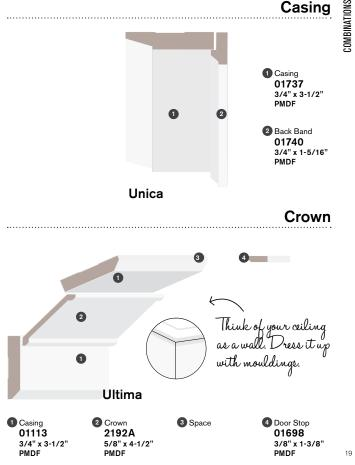
Mona

M Collection Urban - Baseboard

Sleek, structural, edgy. Upgrade from simplistic modern to sumptuous avant-garde.

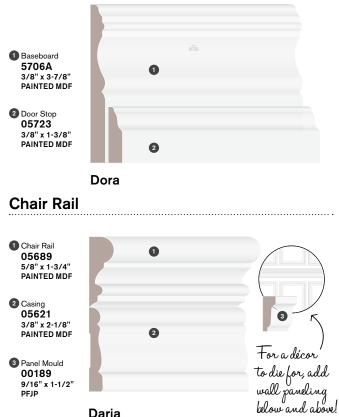


Casing



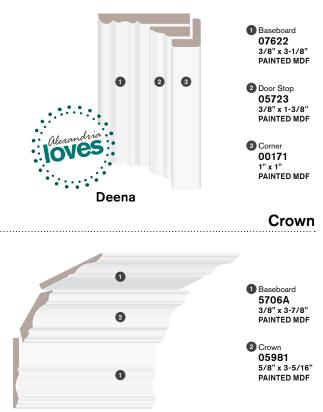
DecoSmart[™] Collection - Baseboard

Painted for instant décor.



Casing





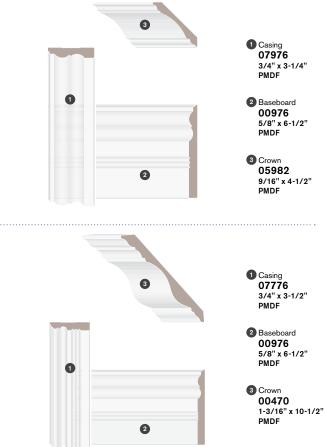
Diana

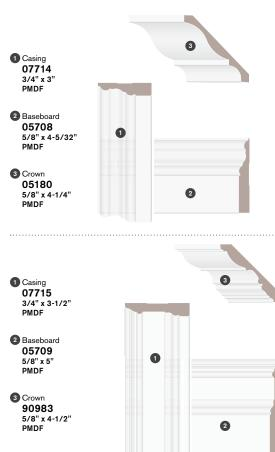



Pairing mouldings for a harmonious look

Finding the casing and crown that are in perfect harmony with the baseboard you've carefully chosen for your dining room can be a real challenge. Let yourself be tempted by some of my suggestions.

Alexandria







Prestige Collection

3
2
0
e

Prestige Collection





Casing 02189 5/8" x 3-1/2" PAINTED MDF 2 Baseboard 02190 1/2" x 5-1/4' PAINTED MDF 3 Crown 02192 1/2" x 4-1/8" PAINTED MDF Architrave 02193 1" x 3-3/8" PAINTED MDF

M Collection Urban



DecoSmart[™] Collection



Casing 07705 5/8" x 2-3/4" PAINTED MDF 2 Baseboard 05706A 3/8" x 3-7/8" PAINTED MDF Crown 05981 5/8" x 3-5/16" PAINTED MDF Door Stop 05723 3/8" x 1-3/8" PAINTED MDF



Want to create your own signature combinations? Look for our DESIGNER'S SELECTION pamphlet for over 250 moulding options.



The models shown in this pamphlet represent only a portion of our entire line of products. Visit **www.alexandriamoulding.com** for more details.

Models shown in this pamphlet are subject to store availability. Further assistance may be provided for special orders.

alexandriamoulding.com

